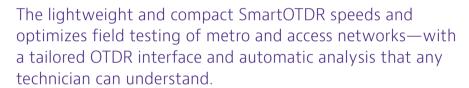
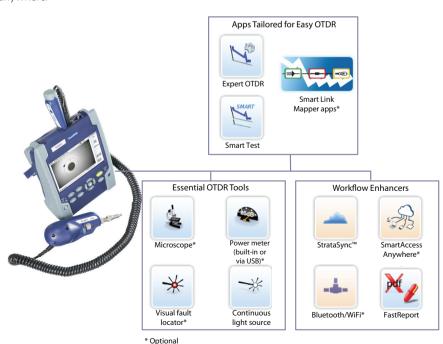


# SmartOTDR™ 100A/B Series

The affordable, easy-to-use handheld tester for techs at any level



With SmartOTDR, generic or user-defined setup configurations eliminate setup errors and maintain results consistency. One-touch operation and a single results window ensure fast and easy measurements, while robust wireless connectivity options increase productivity anywhere.





#### **Key Benefits**

- Combines all essential fiber tests in one handheld with visual fault locator (VFL), optical power meter (OPM), and P5000i microscope options
- Simplifies OTDR analysis with Smart Link Mapper (SLM) option
- Upgrades easily in the field
- Automates testing with objective, pass/fail results
- Enhances productivity anywhere with powerful network connectivity options

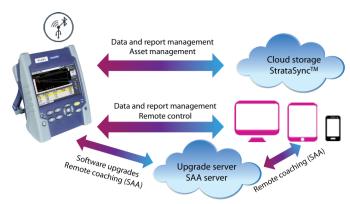
### **Key Features**

- Single-/dual-/tri-wavelength versions with 1310/1550 nm and in-service 1625 or 1650 nm wavelengths
- Light, compact, hands-free design includes 5" high-visibility outdoor touch screen
- Integrated CW light source
- PON optimized to test through a 1x128 splitter
- Built-in PON/XG-PON power meter (1490/1550/1578 nm)
- Automated fiber inspection and macrobend detection with pass/fail analysis software
- 3G/4G connectivity via USB, Bluetooth®/ WiFi options
- 3-year warranty
- All-day battery life

## **Powerful Connectivity**

Several connectivity options (3G/4G smartphones via USB and optional Bluetooth/WiFi) enable remote control as well as data and work-order transfers to-and-from tablets, smartphones, and computers. The SmartOTDR quickly resolves field issues in real time, and optional SmartAccess Anywhere (SAA) can open a tunnel in the cloud so a technician can remotely access and operate the instrument. Compatible with a wide range of cloud servers (WebDAV service providers), the SmartOTDR can also instantly share measurement reports using onboard FastReport .pdf report generation.

SmartOTDR includes a one-year trial of cloud-based StrataSync $^{\text{TM}}$  for asset, configuration, and test-data management, and to ensure that all instruments have the latest software and options installed.



Connectivity features and options enhance workflows









- 1. 5-inch high-visibility capacitive touch screen
- 2. Charge indicator
- 3. On indicator
- 4. File menu
- 5. Setup menu
- 6. Start/Stop
- 7. Testing indicator
- 8. On/Off
- 9. Home page
- 10. Cancel (switch off functions)

- 11. Direction and validation keys
- 12. Results page
- 13. Loudspeaker
- 14. AC/DC input
- 15. Slave mini USB port
- 16. Visual fault locator (VFL)
- 17. Master USB ports
- 18. OTDR port/continuous light source/power meter
- 19. OTDR live port (in-service test)/PON/XG-PON power meter
- 20. WiFi or Bluetooth options

# Specifications (typical at 25°C)

General			
Display	5-inch capacitive color touch screen (12	2.5 cm)	
Display resolution	800 x 480 W VGA		
Interfaces	2x USB 2.0 ports, 1x mini-USB 2.0 port, built-in Bluetooth and WiFi (optional, dongles also available)		
Storage	10,000 OTDR traces typical		
Battery	Rechargeable Lithium-polymer battery, up to 20 hours of operation <sup>1</sup>		
Power supply	AC/DC adapter, input 100-250 V AC, 50-60 Hz; 2.5 A max, output 12 V DC, 25 W		
Electrical safety	EN60950 compliant		
Size (HxWxD)	175 x 138 x 57 mm (6.9 x 5.4 x 2.24 in)		
Weight (battery included)	Approx. 0.9 kg (1.98 lb)		
Operating/storage temperature	Operating: –20 to +50°C; storage: –20 to +60°C		
Humidity (noncondensing)	95%		
OTDR			
Laser safety class (21 CFR)	Class 1		
Number of data points	Up to 256,000 data points		
Display range	0.1 km to 260 km		
Sampling resolution	4 cm		
Distance accuracy	$(\pm 1 \text{ m}) \pm \text{(sampling resolution)} \pm (1.10^{-5} \text{ x distance)}$ , excluding group index uncertainties		
Attenuation resolution	0.001 dB		
Attenuation linearity	±0.04 dB/dB		
	SmartOTDR 100A	SmartOTDR 100B	
Central wavelength <sup>2</sup>	1310/1550/1650 nm ±20 nm	1310/1550/1625 nm ±20 nm	
RMS dynamic range <sup>3</sup>	37/35/32 dB	40/40/41 dB	
Pulse widths	5 ns to 20 μs	3 ns to 20 µs	
Event dead zone <sup>4</sup>	1.35 m	0.9 m	
Attenuation dead zone⁵	4 m	2.5 m	
Splitter attenuation dead zone	Not available	45 m after 15 dB splitter loss	
CW Light Source		·	
Output power level <sup>6</sup>	-3.5 dBm		
Stability long term (8 hr) <sup>7</sup>	±0.05 dB		
Built-in Power Meter (optional)			
Operating mode	270, 330, 1 kHz, 2 kHz, and TWINTest		
Power level range	0 to -55 dBm		
Calibrated wavelengths	1310, 1490, 1550, 1625, and 1650 nm		
Measurement accuracy <sup>8</sup>	±0.5 dB		
Built-in Visual Fault Locator (opt	cional)		
Wavelength	650 nm		
Emission mode	CW, 1 Hz		
Laser class	Class 2 per EN60825-1 and FDA21 CFR	Part 1040.10 standards	
Built-in PON/XG-PON Power Me			
Wavelengths	1490/1550 nm; 1490/1578 nm		
Measurement ranges	1490 nm: -35 to +5 dBm; 1550/1578 nm: -35 to +23 dBm		
Measurement accuracy	±0.5 dB		
· · · · · · · · · · · · · · · · · · ·			

<sup>1.</sup> Per Telcordia GR-196-CORE.

<sup>2.</sup> Laser at 25°C and measured at 10  $\mu s.$ 

<sup>3.</sup> The one-way difference between the extrapolated backscattering level at the start of the fiber and the RMS (SNR=1) noise level, after 3 minutes of averaging using the largest pulsewidth.

<sup>4.</sup> Measured at ±1.5 dB below the peak of an unsaturated reflective event using the shortest pulse width.

<sup>5.</sup> Measured at ±0.5 dB from the linear regression using a FC/UPC-type reflectance and the shortest pulse width.

<sup>6. ±1</sup> dB

<sup>7.</sup> After light source stabilization, warm-up time of 20 min.

<sup>8.</sup> At calibrated wavelengths and at  $-30~\mathrm{dBm}$ .

## **Ordering Information**

SmartOTDR Configurations	Part Number
All configurations include a hands-free soft case with neck strap and a stylus for the capacitive touch sci	reen.
SmartOTDR filtered 1650 nm A-range handheld tester with APC connector	E118FA65-APC
SmartOTDR filtered 1650 nm A-range handheld tester with PON-XGPON (1490/1550/1578 nm) power meter and APC connector	E118FA65PPM-APC
SmartOTDR 1310/1550 nm A-range handheld tester with PC or APC connector	E126A-PC/-APC
SmartOTDR 1310/1550/filtered 1650 nm A-range handheld tester with PC or APC connector*	E138FA65-PC/-APC
SmartOTDR 1310/1550 nm B-range handheld tester with PC or APC connector	E126B-PC/-APC
SmartOTDR 1310/1550 nm and filtered 1625 nm B-range handheld tester with PC or APC connector*	E136FB-PC/-APC
OTDR Connector Adapters	·
SC universal adapter	EUSCADS
FC universal adapter	EUFCADS
LC universal adapter	EULCADS
Batteries	
AA battery pack (tray + batteries)	E10DRYBAT
Lithium polymer battery	E10LIPO
Accessories	
Hands-free soft case with neck strap	E10GLOVE
Stylus for capacitive touch screen	EHVT-STYLUS
Large soft carrying case (optional)	E40SCASE1
12 V car lighter adapter (optional)	E40LIGHTER
EU/US-to-India type D power adapter (optional)	EINDIADPLUG
Optional Tools and Firmware Apps	·
VFL with 2.5 mm UPP adapter	E10VFL
Optical power meter option (same port as OTDR)	E10PM
MP-60 USB optical power meter with 2.5 and 1.25 mm UPP adapters	MP-60A
MP-80 USB high-power optical power meter with 2.5 and 1.25 mm UPP adapters	MP-80A
P5000i digital microscope kit with 7 tips	ESDFSCOPE5KI
Built-in WiFi	E10WIFI
Built-in Bluetooth	E10BLUE
External WiFi USB dongle	E60EWIFI
External Bluetooth USB dongle	E60EBLUE
FTTA-SLM	ESMARTFTTA-100
FTTH-SLM	ESMARTFTTH-100
SLM	ESMARTLINK-100
CABLE-SLM	ESMARTCABL-100
SmartAccess Anywhere Available with SC OTDR connector adapter (EUSCADS) only.	SAA-100-L2



Contact Us

**+1 844 GO VIAVI** (+1 844 468 4284)

To reach the Viavi office nearest you, visit viavisolutions.com/contacts.

© 2016 Viavi Solutions Inc. Product specifications and descriptions in this document are subject to change without notice. smartotdr-ds-fop-nse-ae 30176148 902 0516